The Ultra Minimal Home Pottery Studio: A Guide to Creating a Serene and Stylish Workspace

For pottery enthusiasts, creating a dedicated home pottery studio is a dream come true. However, designing a studio that is both functional and stylish can be a challenge. In this article, we will explore the principles of minimalist design to guide you in creating the ultimate ultra minimal home pottery studio.



The Ultra Minimal Home Pottery Studio by Ava Burton

4 out of 5

Language : English

File size : 1041 KB

Text-to-Speech : Enabled

Screen Reader : Supported

Enhanced typesetting : Enabled

Print length : 18 pages

Lending : Enabled



Elements of a Minimalist Studio

Minimalism prioritizes simplicity, functionality, and aesthetics. Here are the key elements to consider when designing your minimalist home pottery studio:

 Neutral Color Palette: Opt for a neutral color palette such as white, gray, or beige to create a calming and cohesive atmosphere.

- Natural Light: Maximize natural light by incorporating large windows or skylights to provide ample illumination and a connection to the outdoors.
- Clean Lines and Surfaces: Embrace clean lines, flat surfaces, and uncluttered spaces to minimize visual distractions and promote a sense of spaciousness.
- Functional Furniture: Choose furniture that serves a specific purpose and is designed for comfort and ergonomics. Consider pieces that can be easily rearranged to accommodate different tasks.
- Decluttered Workspace: Keep your workspace organized and free from unnecessary clutter. Utilize storage solutions such as shelves, drawers, and baskets to maintain a tidy and efficient environment.

Essential Equipment and Materials

To ensure a well-equipped home pottery studio, consider investing in the following essential items:

- Pottery Wheel: Choose a pottery wheel that is suitable for your skill level and production needs.
- **Kiln:** A kiln is essential for firing your pottery pieces. Select a kiln that matches the size and temperature requirements of your work.
- Clay: Experiment with different types of clay to find the one that best suits your style and desired results.
- Tools: Acquire a comprehensive set of pottery tools, including needles, rib tools, loops, and brushes.
- Glazes: Glazes add color and texture to your pottery. Explore various glaze options to achieve the desired aesthetic effects.

Creating a Tranquil Environment

In addition to functionality, consider how your studio environment can promote tranquility and inspiration:

- Incorporate Greenery: Plants add life and freshness to any space.
 Introduce greenery into your studio to create a calming and serene atmosphere.
- Minimize Noise: Use rugs, curtains, or noise-absorbing panels to reduce noise levels and create a more peaceful ambiance.
- Diffuse Essential Oils: Diffuse calming essential oils such as lavender or chamomile to enhance relaxation and focus.
- Create a Dedicated Creative Space: Designate a specific area in your studio for uninterrupted creative work, free from distractions.
- Personalize with Meaningful Decor: Add a personal touch to your studio by incorporating meaningful decor, such as artwork, pottery pieces, or inspiring quotes.

Creating an ultra minimal home pottery studio is a rewarding endeavor that requires thoughtful planning and attention to detail. By embracing the principles of minimalism, equipping your studio with essential materials, and cultivating a tranquil environment, you can create a space that fosters productivity, creativity, and inner peace.


Additional Tips for a Minimalist Home Pottery Studio


 Prioritize storage solutions that maximize space and keep everything organized.

- Use lighting effectively to create a bright and inviting workspace without overpowering the ambiance.
- Regularly declutter and purge anything that is not essential to your pottery practice.
- Experiment with different pottery techniques to find those that align with your minimalist aesthetic.
- Seek inspiration from other minimalist home pottery studios online or in magazines.

Image Gallery









The Ultra Minimal Home Pottery Studio by Ava Burton

★ ★ ★ ★ 4 out of 5

Language : English

File size : 1041 KB


Text-to-Speech : Enabled

Screen Reader : Supported

Enhanced typesetting : Enabled

Print length : 18 pages

Lending : Enabled



Fugitive Telemetry: Unraveling the Secrets of the Murderbot Diaries

In the realm of science fiction, Martha Wells has crafted a captivating and thought-provoking series that explores the complexities of artificial...



Black Clover Vol 25: Humans and Evil - A Journey into the Depths of Darkness

Unveiling the Sinister Forces Black Clover Vol 25: Humans and Evil takes readers on a thrilling adventure that delves into the darkest corners of the human heart. As the...