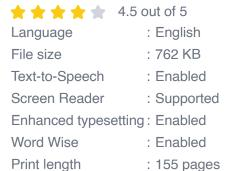
Building Successful Extracurricular Enrichment Programs: A Comprehensive Guide



Building Successful Extracurricular Enrichment
Programs: The Essential How-To Guide for Schools and

Communities by Michael Cain





Extracurricular enrichment programs play a pivotal role in the holistic development of students. They provide a platform for students to explore their interests, develop new skills, and cultivate personal growth. By offering a diverse range of activities and experiences, these programs complement and enhance the academic curriculum, fostering well-rounded and engaged learners.

This comprehensive guide will equip you with the knowledge and tools necessary to build and implement successful extracurricular enrichment programs. We will delve into the following aspects:

1. Defining and Exploring Extracurricular Enrichment Programs

- 2. Planning and Designing Effective Programs
- 3. Securing Funding and Resources
- 4. Implementing and Managing Programs
- 5. Evaluating and Assessing Impact

Defining and Exploring Extracurricular Enrichment Programs

Extracurricular enrichment programs encompass a wide variety of activities and experiences that fall outside the traditional academic curriculum. They typically take place after school hours or during designated periods within the school day. These programs aim to enrich students' learning by providing opportunities for:

- Skill development (e.g., STEM, arts, sports)
- Social and emotional growth (e.g., leadership, teamwork)
- Personal exploration and self-discovery
- Community engagement and service

Examples of extracurricular enrichment programs include:

- Science clubs
- Math competitions
- Art workshops
- Music ensembles
- Sports teams
- Student government

Community service projects

Planning and Designing Effective Programs

The success of extracurricular enrichment programs hinges on careful planning and design. Consider the following steps:

- Identify Needs and Interests: Conduct surveys or focus groups to assess student interests, needs, and aspirations.
- Set Clear Goals and Objectives: Define the goals and objectives of each program, ensuring alignment with the school's mission and overall educational objectives.
- 3. **Develop Structured Activities:** Plan engaging and structured activities that align with the program's goals and cater to diverse learning styles.
- 4. **Establish Clear Expectations:** Communicate program expectations, including attendance, participation, and behavioral standards, to students and parents.
- 5. **Provide Support and Resources:** Ensure adequate support for students, including qualified instructors, materials, and equipment.

Securing Funding and Resources

Funding is crucial for the sustainability and success of extracurricular enrichment programs. Explore various funding sources, such as:

- School district budgets
- Grants from government agencies and private foundations

- Corporate sponsorships
- Community donations
- Fundraising events

In addition to funding, consider partnerships with local businesses, organizations, and community members to access resources and expertise.

Implementing and Managing Programs

Effective implementation and management are essential for program success. Focus on:

- 1. **Communication and Collaboration:** Communicate program information effectively to students, parents, and staff. Foster collaboration among instructors, administrators, and parents.
- 2. **Recruitment and Enrollment:** Implement targeted recruitment strategies to reach potential participants. Establish clear enrollment procedures and track student attendance.
- 3. **Program Supervision and Evaluation:** Monitor programs regularly to ensure they are meeting goals and objectives. Conduct periodic evaluations to gather feedback and identify areas for improvement.
- Professional Development: Provide ongoing professional development opportunities for instructors to enhance their skills and stay abreast of best practices.

Evaluating and Assessing Impact

Evaluating the impact of extracurricular enrichment programs is essential for demonstrating their value and securing future support. Consider using a variety of assessment methods, such as:

- Student Surveys and Focus Groups: Gather feedback from students on their experiences, satisfaction, and perceived benefits.
- Data Collection: Track attendance, participation rates, and other quantitative metrics to measure program engagement.
- Portfolio Reviews: Review student work products, portfolios, or artifacts to assess progress and skill development.
- Long-Term Outcomes: Monitor long-term outcomes, such as academic achievement, college enrollment rates, or career success, to assess the program's lasting impact.


Building successful extracurricular enrichment programs requires a comprehensive and dedicated approach. By following the steps outlined in this guide, you can create engaging and impactful programs that foster student growth, promote skill development, and cultivate personal enrichment. Embrace the opportunity to empower your students to become well-rounded, confident, and contributing members of society.

Remember, the success of extracurricular enrichment programs lies in the commitment and collaboration of the entire school community. With passion, creativity, and a shared vision, you can transform these programs into thriving hubs of learning and development, enriching the lives of your students and shaping their futures.




Building Successful Extracurricular Enrichment Programs: The Essential How-To Guide for Schools and

Communities by Michael Cain







Fugitive Telemetry: Unraveling the Secrets of the Murderbot Diaries

In the realm of science fiction, Martha Wells has crafted a captivating and thought-provoking series that explores the complexities of artificial...



Black Clover Vol 25: Humans and Evil - A Journey into the Depths of Darkness

Unveiling the Sinister Forces Black Clover Vol 25: Humans and Evil takes readers on a thrilling adventure that delves into the darkest corners of the human heart. As the...